

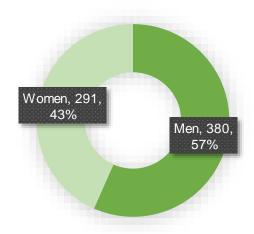
Introduction

Why are we publishing this data?

What is the Gender Pay Gap and how is this different to Equal Pay?

The data





Mean (average)

4.1%

Median (middle) 0%

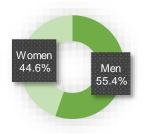


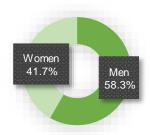


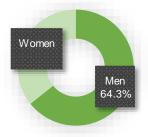
Quartiles

Top quartile

Upper middle quartile







What have we achieved so far?

Looking to the future

59 5 F54 65 6 5> 5] J 5> 45